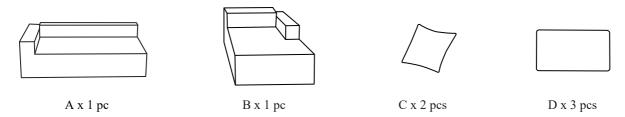
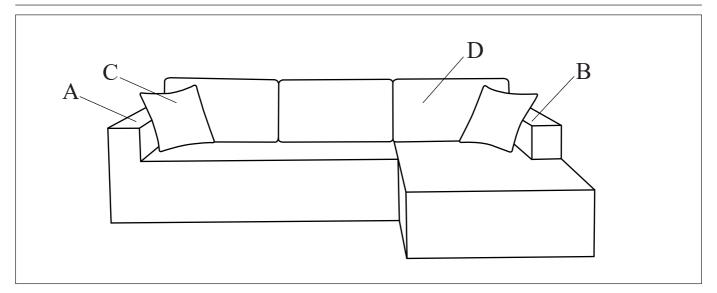


## RIGHT CHAISE 2-PIECE SECTIONAL ASSEMBLY INSTRUCTION(TOTAL 2 BOXES)



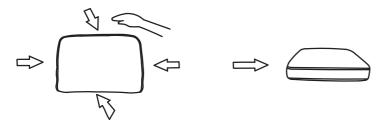


STOP

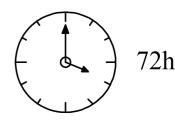
STOP and please check that you have two boxes, Carton 1 of 2 and carton 2 of 2 BEFORE unpackaging contents.

## TIPS:

- 1. This sectional sofa comes in 2 separate boxes, carton 1 of 2 which contains the loveseat, and carton 2 of 2 which contains the chaise lounge. The cartons may be delivered separately. Please wait to receive both cartons before unpacking the contents.
- 2. The actual color of the materials may be slightly different from stock photos due to differences in lighting and screen settings.
- 3. This sofa-in-a-box has been vacuum packed for easier handling and shipping. The special vacuum-tolerant upholstery fabric may have wrinkles that will naturally be flattened with time.
- 4. Please remove all parts from the packaging and pat/fluff all parts to assist them with regaining airflow and their original shapes.
- 5. Please keep plastic bags away from children.



- 1. Pat to make it fluffy and assist with regaining its original shape.
- 2. Knead and fluff the cushions to allow air to flow through the foam.



Full decompression may take up to 72 hours.